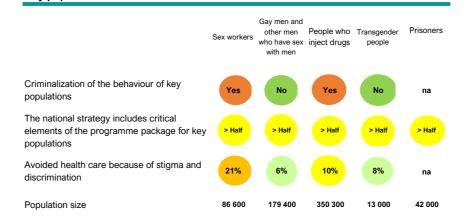
# The State of HIV Prevention in Ukraine


### TARGET 2010-2025 -82.5% Number of new HIV infections (all ages) Change in new HIV infections Adults, ≥15 years Young women, 15-24 years Children, 0-14 years HIV prevalence Young women, 15-24 years Young men 15-24 years Sex workers Gay men and other men who have sex with men People who inject drugs 2010 baseline 2020 target 2020, 2022 2025 target

#### Policy and structural barriers

#### Key populations



#### Baseline status of 10 HIV Prevention 2025 Road Map Actions



## Linkages between HIV and sexual and reproductive health services

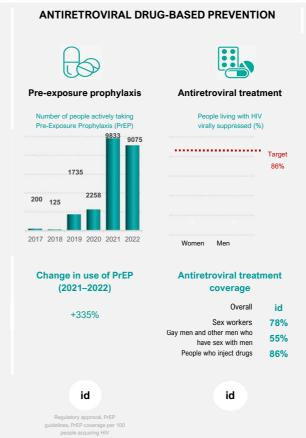
HIV testing services integrated within sexual and reproductive health Provider-initiated condom promotion integrated into sexual and reproductive health

services

No/id

#### HIV programme coverage and outcomes





ources: UNAIDS 2021 epidemiological estimates; Global AIDS Monitoring 2021; and ICF – the DHS Program STATcompiler.

te: The 2023 UNAIDS epidemiological estimates represent the year 2022. Other data points may refer to various years when the surveys were conducted

in a 222 universe speciments represent the country's required contribution to ideal arranges, a 75% reduction by 2020 and 825% reduction by 2025 against 2010 as a baseline. These reductions are required to achieve a 90% reduction by 2